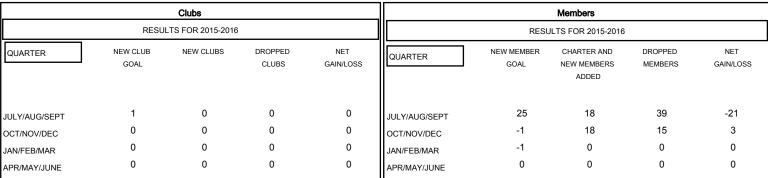


MONTHLY MEMBERSHIP PROGRESS REPORT

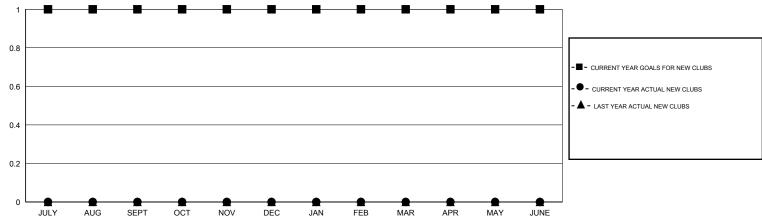
District 20 E1

Results as of: 12/31/2015

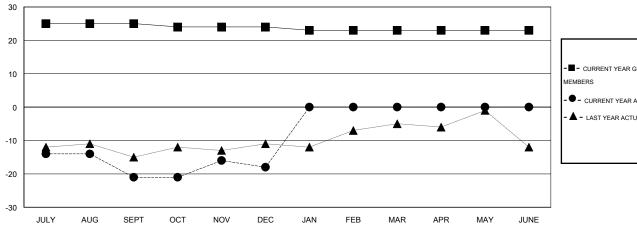
ED LECIUS LOCATION NEW YORK GMT CA 1







GOALS AND ACTUAL MEMBERS CUMULATIVE



= - c	CURRENT YEAR GOALS FOR NEW
IEMBE	RS

- CURRENT YEAR ACTUAL MEMBERS

- LAST YEAR ACTUAL MEMBERS

DROPPED CLUBS: 0	
DROPPED MEMBERS	
DECEASED	10
CLUB CANCELLED	0
OTHER	44
TOTAL	54

MBR0181

17 CLUBS OF 39 ADDED 1 OR MORE NEW MEMBERS	GENDER DISTRIBI MALE FEMALE	<u>JTION</u> 1,098 (80.32%) 269 (19.68%)	
CLICK HERE FOR HEALTH ASSESSMENT DATA	FAMILY UNIT MEMBERS HEAD OF HOUSEHOLD		209 103

HEAD OF HOUSEHOLD NON-HEAD OF HOUSEHOLD

106